

CLEARVIEW WEALTHSOLUTIONS SUPERANNUATION MEMBER OUTCOMES ASSESSMENT

INTRODUCTION

In this report, Equity Trustees Superannuation Limited publishes the results of our annual assessment of how well the ClearView WealthSolutions Superannuation product (the **product**) issued from ClearView Retirement Plan (the **fund**) provides member outcomes and promotes members' financial interests. The assessment is based on information as at 30 June 2023.

METHODOLOGY AND STRUCTURE

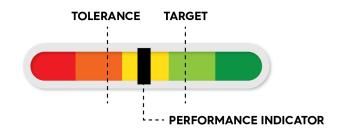
In conducting this assessment, we compared the product to other choice superannuation products included in statistical data published by the Australian Prudential Regulation Authority (**comparable products**) using the criteria in Part 6 of the *Superannuation Industry (Supervision) Act 1993* and Prudential Standard SPS 515 *Strategic Planning and Member Outcomes*.

This report includes:

- our overall assessment of whether the product provides optimal member outcomes and promotes their financial interests;
- a dashboard that depicts our assessment of the product's market-relative performance for each outcome we aim to provide members;
- a table summarising the key metrics that we relied on when making this assessment; and
- our commentary on this performance that includes action items to improve suboptimal performance.

For each member outcome, the dashboard presents the relevant segment of market performance. The width of each segment is based on the range of market performance for each outcome and is specific to each outcome. The positioning of the black performance indicator bar against the colour coding is our assessment of how well the outcome has been delivered. The colour coding gives a visual representation of performance that moves from neutral (yellow) through orange to least tolerance (red), and in the opposite direction from yellow to the target (or green) area of the dashboard. The assessment of each member outcome is based on several equally-weighted metrics. Accordingly, if one metric is outside our tolerance level it doesn't automatically mean the entire member outcome is outside our tolerance level.

Example dashboard for illustrative purposes only



The target is generally the average position of the comparable products while the tolerance level is the trigger for us to consider any necessary actions to improve member outcomes.

Please visit our <u>website</u> to view a short video that provides more information about the operation of the dashboard.



OVERALL ASSESSMENT

Having carefully considered the comparisons of the product with comparable products set out in this report, including the dashboards, metrics, commentary, and other relevant information available to us at the time of writing, we have concluded that as a result of the following factors the product is promoting members' financial interests:

- 1. the fees and costs that affect the return to members are appropriate having regard to their financial interests;
- 2. the investment strategy for the product is appropriate;
- 3. the options, benefits and facilities offered in the product are appropriate for members; and
- 4. the scale of the Product and the Fund does not disadvantage members.

ACTION ITEMS

We are actively considering a number of options to further promote members' interests as part of the strategic review of the Fund.

DASHBOARD

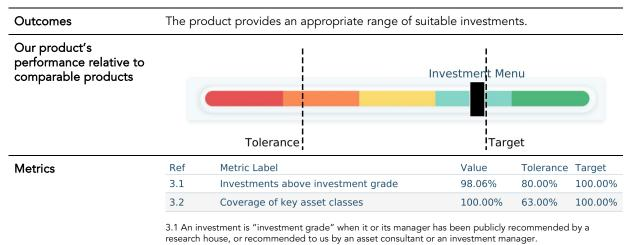
STRATEGIC CONTEXT

Working together with the ClearView Group, our purpose is to provide members with appropriate, sustainable retirement outcomes over the long-term to secure their financial future and help them to achieve their desired retirement lifestyle.

To support this purpose, our goals for the fund is to successor fund transfer (**SFT**) out all divisions by 30 June 2025, to maximise the potential for members' financial interests to be promoted over the long term. Prior to completing an SFT, our goal is to provide members with quality services and support at a competitive fee structure.

The product is a choice platform product.

INVESTMENT MENU



Commentary

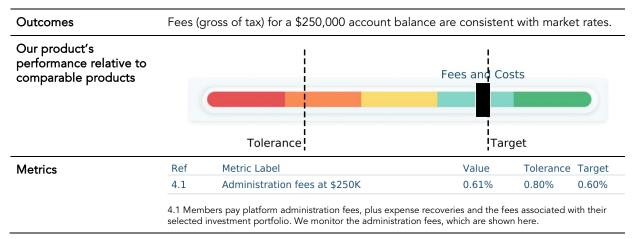
We seek to provide members with a range of suitable investments to select from in order to achieve their investment outcomes and meet their targeted risk profile. The performance indicator measures the range of investment options provided for members.

The performance indicator is within our tolerance level. No action is required as a result of this assessment.

Therefore, we are comfortable that the product provides members with sufficient investment options to achieve their investment goals within their targeted risk profile.



FEES AND COSTS



Commentary

This table lists the product's administration fees. Other fees may be payable which are set out in the product's disclosure documents.

The performance indicator, which is within our tolerance level, measures administration fees against comparable products. No action is required as a result of this assessment.

As a result, we are comfortable that fees and costs are consistent with market rates and therefore are appropriate having regard to members' financial interests.

Outcomes	Administration services satisfy member expectations.				
Our product's performance relative to comparable products			Administration Services		
	Tolerance		Target		
Metrics	Ref	Metric Label	Value	Tolerance	Target
	8.1	Administration-related EDR complaints	0.79	3.50	1.50
	8.2	Service Level Achievement	100.00%	80.00%	90.00%
	8.3	Information security controls	Effective	Partially	Effective
	 8.1 EDR means "External Dispute Resolution". 8.1 This is the annual number of administration-related complaints to the Australian Financial Complaints Authority per 10,000 member accounts. 8.2 Service level achievement measures the portion of new member, contribution and benefit payment transactions that were processed within our service level. 8.3 This is our view of the effectiveness of the Administrator's information and cyber security controls based on an independent review completed during the year. 				

MEMBER SERVICES

Commentary

The performance indicator measures the delivery of administration services against our service levels, and against the cost of similar services for comparable products.

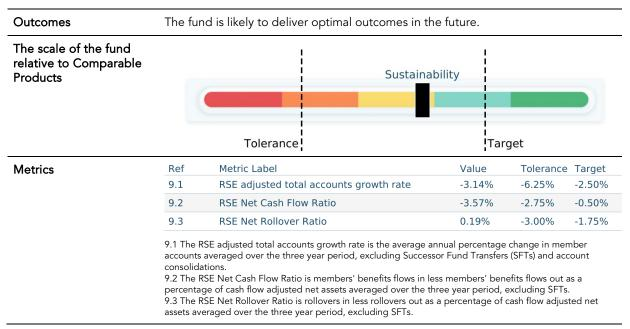
The performance indicator, which is within our tolerance level, is based on an equal weighting of the above metrics.

As a result, we are comfortable that administration services satisfy member expectations because the administration fees and costs are within tolerance level, there is a high rate of service level achievement, the number of administration related



complaints are within tolerance level and the administrator's information and cyber security controls are effective.

SCALE



Commentary

The performance indicator measures the fund's scale and likelihood of delivering optimal outcomes in the foreseeable future against other funds.

The performance indicator, which is within our tolerance level, is based on an equal weighting of the above metrics.

While we are comfortable with the scale of the fund, we are actively considering a number of options to further promote members' interests as part of the strategic review of the fund.

Equity Trustees Superannuation Limited (ABN 50 055 641 745, AFSL 229757, RSE L0001458) (referred to in this Schedule as "Equity Trustees") is part of the EQT Holdings Limited (ABN 22 607 797 615) group of companies, listed on the Australian Securities Exchange (ASX: EQT). This information is intended as a source of information only. No reader should act on any matter without first obtaining professional advice which takes into account an individual's specific objectives, financial situation and needs.

Copyright © 2024 Equity Trustees, All rights reserved.