

# ACCLAIM PENSION MEMBER OUTCOMES ASSESSMENT

# INTRODUCTION

In this report, Equity Trustees Superannuation Limited publishes the results of our annual assessment of how well the Acclaim Pension product (the **product**) issued from AMG Super (the **fund**) provides member outcomes and promotes members' financial interests. The assessment is based on information as at 30 June 2023.

# METHODOLOGY AND STRUCTURE

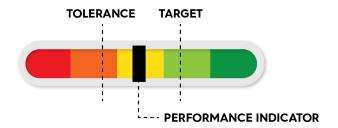
In conducting this assessment, we compared the product to other choice superannuation products included in statistical data published by the Australian Prudential Regulation Authority (comparable products) using the criteria in Part 6 of the Superannuation Industry (Supervision) Act 1993 and Prudential Standard SPS 515 Strategic Planning and Member Outcomes.

This report includes:

- our overall assessment of whether the product provides optimal member outcomes and promotes their financial interests;
- a dashboard that depicts our assessment of the product's market-relative performance for each outcome we aim to provide members;
- a table summarising the key metrics that we relied on when making this assessment; and
- our commentary on this performance that includes action items to improve suboptimal performance.

For each member outcome, the dashboard presents the relevant segment of market performance. The width of each segment is based on the range of market performance for each outcome and is specific to each outcome. The positioning of the black performance indicator bar against the colour coding is our assessment of how well the outcome has been delivered. The colour coding gives a visual representation of performance that moves from neutral (yellow) through orange to least tolerance (red), and in the opposite direction from yellow to the target (or green) area of the dashboard. The assessment of each member outcome is based on several equally-weighted metrics. Accordingly, if one metric is outside our tolerance level it doesn't automatically mean the entire member outcome is outside our tolerance level.

Example dashboard for illustrative purposes only



The target is generally the average position of the comparable products while the tolerance level is the trigger for us to consider any necessary actions to improve member outcomes.

Please visit our website to view a short video that provides more information about the operation of the dashboard.



# **OVERALL ASSESSMENT**

Having carefully considered the comparisons of the product with comparable products set out in this report, including the dashboards, metrics, commentary, and other relevant information available to us at the time of writing, we have concluded that as a result of the following factors the product is promoting members' financial interests:

- 1. the fees and costs that affect the return to members are appropriate having regard to their financial interests;
- 2. the investment strategy for the product is appropriate;
- 3. the options, benefits and facilities offered in the product are appropriate for members; and
- 4. the scale of the product and the fund does not disadvantage members.

#### **ACTION ITEMS**

We will work with Acclaim Wealth to address any areas of weakness and reduce the number of complaints to an acceptable level.

# **DASHBOARD**

#### STRATEGIC CONTEXT

Working together with the fund's Promoter, Acclaim Wealth, our purpose is to provide quality and value for money superannuation products to a diverse range of members, from default members to more sophisticated advised members who want features similar to a self-managed superannuation fund.

To support this purpose, our goals for the fund are:

- to enhance member's retirement balances through reduced fees;
- provide members with confidence through reliable and clear delivery of regulatory compliance;
- satisfy members through engaging member service that assists them to grow their account balances;
- grow member balances through competitive investment returns in line with stated objectives and targets;
- deliver members scale benefits through enhanced distribution;
- to wind-up the AMG MySuper investment option to existing members; and
- complete an administration system modernisation to reduce operating costs and enhance member service.

The product is a choice platform product.

#### **INVESTMENT MENU**

Outcomes	The product provides an appropriate range of suitable investments.						
Our product's performance relative to comparable products		Toloranco	Investment Me				
		Tolerance	Targ	et			
Metrics	Ref	Metric Label	Value	Tolerance	Target		
	3.1	Investments above investment grade	98.79%	80.00%	100.00%		
	3.2	Coverage of key asset classes	100.00%	63.00%	100.00%		



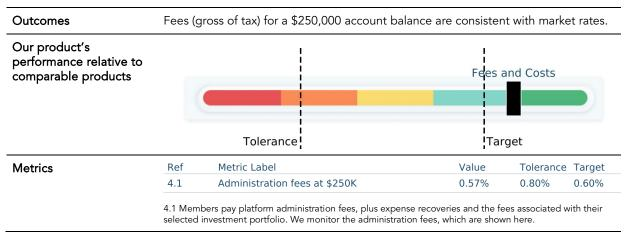
#### Commentary

We seek to provide members with a range of suitable investments to select from in order to achieve their investment outcomes and meet their targeted risk profile. The performance indicator measures the range of investment options provided for members.

The performance indicator is within our tolerance level. No action is required as a result of this assessment.

Therefore, we are comfortable that the product provides members with sufficient investment options to achieve their investment goals within their targeted risk profile.

#### **FEES AND COSTS**



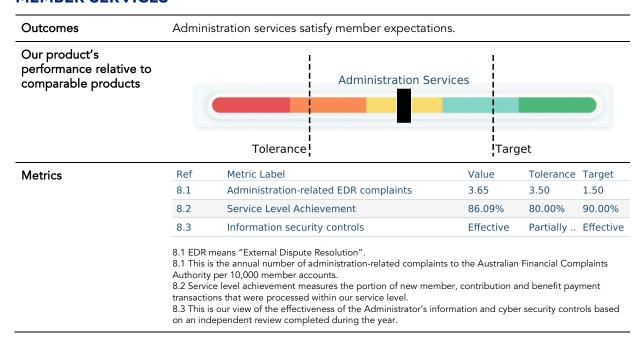
#### Commentary

This table lists the product's administration fees for a \$250,000 account balance invested in Single Manager and Term Deposit investments. Other fees may be payable which are set out in the product's disclosure documents.

The performance indicator, which is within our tolerance level, measures administration fees against comparable products.

As a result, we are comfortable that fees and costs are consistent with market rates and therefore are appropriate having regard to members' financial interests.

### **MEMBER SERVICES**





#### Commentary

The performance indicator measures the delivery of administration services against our service levels, and against the cost of similar services for comparable products.

The performance indicator, which is within our tolerance level, is based on an equal weighting of the above metrics.

The number of complaints about administration services that have been made to the Australian Financial Complaints Authority is outside our tolerance level. Many of the complaints arose due to the successor fund transfer (SFT) of Raiz Invest Super into the fund on 16 December 2022 and have since decreased after 30 June 2023.

To improve this, we:

- will work with Acclaim Wealth to address any areas of weakness and reduce the number of complaints to an
  acceptable level; and
- work with the administrator and promotor to make sure there are clear and transparent communications between all
  parties involved.

As a result, we are comfortable that administration services satisfy member expectations because of the high rate of service level achievement and the administrator's information and cyber security controls are effective.

Therefore, we consider the options, benefits and facilities offered in the product are appropriate for members.

#### **SCALE**

Outcomes	The fund is likely to deliver optimal outcomes in the future.							
The scale of the fund relative to comparable products		Sust	ainability					
		Tolerance	Targ	get				
Metrics	Ref	Metric Label	Value	Tolerance	Target			
	9.1	RSE adjusted total accounts growth rate	-11.32%	-6.25%	-2.50%			
	9.2	RSE Net Cash Flow Ratio	8.70%	-2.75%	-0.50%			
	9.3	RSE Net Rollover Ratio	6.01%	-3.00%	-1.75%			
	<ul> <li>9.1 The RSE adjusted total accounts growth rate is the average annual percentage change in member accounts averaged over the three year period, excluding Successor fund Transfers (SFTs) and account consolidations.</li> <li>9.2 The RSE Net Cash Flow Ratio is members' benefits flows in less members' benefits flows out as a percentage of cash flow adjusted net assets averaged over the three year period, excluding SFTs.</li> <li>9.3 The RSE Net Rollover Ratio is rollovers in less rollovers out as a percentage of cash flow adjusted net assets averaged over the three year period, excluding SFTs.</li> </ul>							

#### Commentary

The performance indicator measures the fund's growth and ability to deliver scale benefits to members against other funds

The performance indicator, which is within our tolerance level, is based on an equal weighting of the above metrics. No action is required as a result of this assessment.

Therefore, we are comfortable that the scale of the product and the fund does not disadvantage members.

Equity Trustees Superannuation Limited (ABN 50 055 641 745, AFSL 229757, RSE L0001458) (referred to in this Schedule as "Equity Trustees") is part of the EQT Holdings Limited (ABN 22 607 797 615) group of companies, listed on the Australian Securities Exchange (ASX: EQT). This information is intended as a source of information only. No reader should act on any matter without first obtaining professional advice which takes into account an individual's specific objectives, financial situation and needs.

Copyright © 2024 Equity Trustees, All rights reserved.